

HMC Capital High Conviction Alternatives Fund

QUARTERLY INVESTOR UPDATE - MARCH 2024

SUMMARY

- HMC Capital High Conviction Alternatives Fund (the "Fund") returned 21.7% during the March quarter, resulting in a Fund NAV of \$1.4558 at 31 December 2023
- The Fund invests substantially all of its assets in HMC Capital Partners Fund 1 (the "Underlying Fund") – the quarterly report of the Underlying Fund is appended to this report, providing information on the investment activities of the Underlying Fund
- Sigma Healthcare and Ingenia Communities both contributed positively to the Underlying Fund's performance, with Lendlease weighing on returns following a disappointing half year result
- The Underlying Fund has elected to undertake a small selldown of its Sigma stake to realise profits, partially rebalance the portfolio and release capital to invest in new opportunities. The Underlying Fund retains a significant 15% stake in Sigma and has high conviction in its ongoing investment as the company progresses its proposed merger with Chemist Warehouse Group

Key Fun	d Stati	istics ²
---------	---------	---------------------

NAV per unit	\$1.4558 / unit	
Entry price	\$1.4602 / unit	
Exit price	\$1.4515 / unit	
Inception Date	31 March 2023	
Status	Open for investment	
Aggregate Fund Size	\$584m (inclusive of the Fund and the Underlying Fund)	

Fees & expenses

Management Fees and Costs	1.57% of NAV ³
Estimated Transaction Costs	0.03%2
Performance Fee	The Fund itself does not charge a Performance Fee. However, the Underlying Fund charges a Performance Fee of 20% of returns in excess of a hurdle return of 7% per annum of NAV, subject to a high-water mark, paid annually

Fund Performance (Net)¹

%	1mth	3mth	6mth	1yr	2yr	Inception
Net Return (%)	9.5%	21.7%	44.6%	45.6%	n/a	45.6%

i

¹ All performance figures are quoted net of fees. Figures may not sum exactly due to rounding. Inception date 31 March 2023. Past performance should not be relied upon and should not be taken as an indicator of future performance.

² Entry and Exit prices reflect the Net Unit Value as at 31 March 2024, reduced by the buy-sell spread (currently 0.30%).

³ Based on information available as at the date of the Supplementary PDS dated 18 March 2024 and reflects the Responsible Entity's reasonable estimates of the typical ongoing amounts for the current financial year. See the PDS and Supplementary PDS for further details.



HMC Capital High Conviction Alternatives Fund

QUARTERLY INVESTOR UPDATE - MARCH 2024

Contact Details



Chris Boyd - Head of Distribution chris.boyd@hmccapital.com.au +61 416 077 166

Website: www.hmccapital.com.au

Email: invest@hmccapital.com.au

Phone: 1300 466 326 IMPORTANT NOTICE

This document does not constitute, and may not be used for the purposes of, an offer of securities or interests of any kind to any person or an invitation to any person to apply for the issue of securities or interests of any kind – an offer of interests in the Fund is only made under the Product Disclosure Statement pursuant to an offer to be made by the Responsible Entity, HMC Capital Investments Limited (ACN 606 555 480, AFSL 478061).

This document is for general information only and not intended to, and does not constitute tax, financial, legal, or personal financial product advice. Recipients should consider obtaining their own independent financial, tax, legal and investment advice having regard to their own particular circumstances before making any financial or investment decisions. This document does not, and does not purport to, take into consideration the investment objectives, financial situation, or particular needs of any person. Except for any statutory liability which cannot be excluded, HMC Capital Limited (ACN 138 990 593), the Manager and their respective affiliates, related bodies corporate, directors, officers, employees, agents and advisers expressly disclaim all liability for any direct or indirect loss or damage which may be suffered by any person in relation to, and take no responsibility for, any information in this document or any error, misstatement or omission from it. The terms above are not to be relied upon. Refer to the Product Disclosure Statement for the terms of the Fund. Capitalised terms used but not defined have the meaning provided in the Product Disclosure Statement.



QUARTERLY INVESTOR UPDATE- MARCH 2024

SUMMARY

- HMC Capital Partners Fund 1 (the "Fund") returned 21.9% during the March quarter and 32.0% (annualised) since inception, closing at a NAV of \$1.5522/ unit
- Sigma Healthcare and Ingenia Communities both contributed positively to the Fund's performance, with Lendlease weighing on returns following a disappointing half year result
- The Fund has elected to undertake a small selldown of its Sigma stake to realise profits, partially rebalance the portfolio and release capital to invest in new opportunities. We retain a significant 15% stake in Sigma and have high conviction in our ongoing investment as the company progresses its proposed merger with Chemist Warehouse Group
- The Fund continues to deploy into two undisclosed investments and is actively assessing further investment opportunities in line with the Fund's strategy

Key Fund Stat	ristics ²		
NAV	\$1.5522 / unit		
Entry price	\$1.5569 / unit		
Exit price	\$1.5476 / unit		
Inception Date	31 August 2022		
Status	Open for investment		
Management Fee	1.00% of NAV		
Performance Fee	20% of returns in excess of a hurdle return of 7% per annum of NAV, subject to a highwater mark paid annually		
Fund Perform	ance – 31 Ma	arch 2024 ¹	
Returns (Net) (%)		Fund	
1 month		9.5%	
3 months		21.9%	
6 months		44.8%	
12 months		46.5%	
Since inception (ann	ualised)	32.0%	

Market Commentary

Strong start to 2024 for equity markets

Global equity markets were surprisingly stronger than expected in the first quarter of 2024, building on the momentum of Q4 2023. Bullish sentiment prevailed as investors remain optimistic of rate cuts later in the year, with economic and inflation data released during the quarter continuing to support this narrative. In the US, positive earnings reports, particularly from the tech sector, drove the index higher, with the S&P 500 setting new records and closing up 10.2%, its best start to the year since 2019.

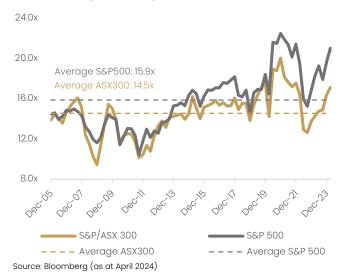
In Australia, the S&P/ASX300 Accumulation index traded up 5.4% during the quarter, with falls in materials partially offsetting strong gains in technology, real estate and consumer discretionary stocks. The strong rally has resulted in market forward multiples moving above their short- and long-term averages, with limited upgrades to market consensus earnings.

Forward P/E - S&P/ ASX 300 vs S&P 500

55.2%

1

Since inception (aggregate)



¹ All performance figures are quoted net of fees. Figures may not sum exactly due to rounding. Inception date 31 August 2022. Past performance should not be relied upon and should not be taken as an indicator of future performance.

² Entry and Exit prices reflect the Net Unit Value as at 31 March 2024, adjusted by the buy-sell spread (currently 0.30%).



QUARTERLY INVESTOR UPDATE- MARCH 2024

Our view on the outlook

Interest rate cuts - a question of when not if

The RBA held interest rates steady for its third straight meeting in March, with inflation continuing to moderate but remaining above target. February CPI data released in late March showed flat headline inflation, with the trimmed mean coming in slightly under expectations.

Markets have pushed out anticipated timing of a pivot to Australian interest rate cuts towards the back end of 2024, with central banks decision making remaining data dependent. While underlying GDP growth remains positive, the Reserve Bank may hold for longer, however we believe rate cuts will be moved forward if there is a sharp deterioration in economic conditions.

Investors have thus far largely shrugged off the delay to expected rate cut timing, seemingly accepting that 'higher for longer' interest rates reflect a resilient, albeit slowing economy.

Rational or irrational exuberance?

With global equity indices reaching new highs during the first quarter, valuations are looking stretched across the broader market. A lot of good news has already been priced in by investors during the past few months, and a number of technical indicators suggest the US stock market is becoming overbought. We remain alert to the risk that negative news flow regarding an economic downturn or tighter than expected monetary policy could see an end to the rally or even a market correction.

Headline inflation YoY (%)



Source: RBA, BoE, Federal Reserve

What does this mean for the Fund?

The Fund is well positioned to take advantage of pockets of volatility in equity markets or stock specific situations, with significant dry powder available to move swiftly. As we have previously stated, we view uncertainty and volatility as a significant opportunity and the current investing environment as highly conducive to the Fund's strategy.

The Fund is focused on adding value to our existing portfolio companies, tactically building our new positions in a disciplined manner, and identifying further investment opportunities to build out the portfolio.

Fund Open For Investment

The Fund remains open for investment on a monthly basis. Existing investors can top-up their investment by logging on to their Automic investor portal at www.investor.automic.com.au

Eligible investors can also opt-in to the Fund's Dividend Reinvestment Plan (DRP) via the Automic investor portal. Participation in the DRP will mean that any dividends paid by the Fund will be applied to subscribe for additional units in the Fund rather than paid in cash.



QUARTERLY INVESTOR UPDATE- MARCH 2024

Key investments update

Sigma Healthcare

Sigma announced full year results for the year ending 31 January 2024 during the quarter, posting a strong improvement in underlying EBIT. The company demonstrated strong operating performance and significant cost efficiencies, and we are confident the operational turnaround of the core wholesale and distribution business has been successful.

Sigma stated they remain on track and operationally prepared for commencement of delivery of the new Chemist Warehouse supply contract from 1 July 2024. Sigma also re-iterated their target of achieving a 1.5 – 2.0% EBIT margin over time.

In compliance with Sigma's continuous disclosure obligations, the full year results also included summary information regarding Chemist Warehouse Group (CWG) first half FY24 performance for the six months to 31 December 2023. CWG posted strong performance, with Profit Before Tax up 28.6% on the back of 13.5% growth in Total Network Sales.

In relation to the proposed merger between Sigma and CWG announced in December 2023, the transaction remains subject to a number of conditions including ACCC approval, and Sigma and CWG shareholder approvals. The ACCC commenced a public consultation process in early March 2024 and has set 13 June 2024 as the provisional date for announcement of its findings.

The Sigma share price continued to perform strongly through the quarter, up 28.9% to \$1.295. Given the exceptional performance of the Fund's investment in Sigma, the portfolio's allocation to Sigma has grown to represent a significant proportion of the Fund's Net Asset Value. In order to partially rebalance the portfolio and recycle capital into other compelling opportunities, the Fund elected to sell down a small portion of its Sigma stake (selldown represented only ~20% of the Fund's stake) during March and early April.

The Fund continues to have very high conviction in Sigma and the proposed combination with CWG, and currently retains a significant 15% stake in Sigma.

Sigma full year results highlights

4.3% increase in like-for-like sales revenue

62.7% increase in underlying EBIT¹

10.7% reduction in operating costs²

On track to execute new Chemist
Warehouse supply contract from 1 July 2024

Source: Sigma Healthcare ASX announcement

1. Excluding initial merger transaction costs of \$8.2m incurred to 31 January 2024

2. Reduction after absorbing \$8.2m merger transaction costs

CWG half year results highlights

Total Network Sales \$4.56bn, up 13.5% vs pcp

9.0% LFL sales growth in Australia

18 stores added to global network

\$321m Statutory Profit Before Tax, up 28.6% vs pcp

Source: CWG disclosure in Sigma ASX announcement



QUARTERLY INVESTOR UPDATE- MARCH 2024

Lendlease Group

Lendlease closed the quarter down 13.9%, underperforming the broader A-REIT index by 30%. Lendlease's first half 2024 result (released in February) was disappointing with the company downgrading FY24 earnings guidance. This was primarily driven by the continued underperformance of its operations offshore, particularly in Europe and the Americas. Importantly, the disposal of the Residential Communities business at a ~20% premium to book value has taken a highly dilutive equity raising off the table. We were pleased that the company listened to our advice (outlined in our August 2023 white paper) and pivoted from its strategy to sell a partial interest in this business to a passive capital partner.

The current share price demonstrates that the market has lost confidence in the current strategy - we estimate the share price is imputing a ~\$3bn discount to account for future write-downs and losses, which we believe is far too punitive. The upcoming strategy briefing in May 2024 is a critical opportunity for Lendlease to reset and give the broader investment community a reason to own the stock.

As a proactive investor, we have had engagement with both management and the board on this front, which we believe has been constructive and positively received by the company. With the challenging macro backdrop and slowdown in transaction activity, it is evident that more decisive strategic action needs to be taken by the company, and we re-iterate our recommended strategy for Lendlease, namely:

- repatriation of capital back to Australia (and parts of Asia) where it has genuine competitive advantage and scale;
- scaling back offshore construction;
- reducing exposure to low ROE assets and long-dated projects; and
- ongoing progress on business simplification and cost efficiencies.

The status quo is clearly unacceptable, and we believe the company understands the need for more decisive action.

Ingenia Communities Group

Ingenia traded up 17.5% during the quarter after releasing half year results in line with market expectations and maintaining guidance for FY24. The business remains well positioned to benefit from powerful demographic megatrends via its land lease communities segment, with a significant captive development pipeline of communities.

New CEO John Carfi commenced on 1 April 2024, bringing significant real estate development expertise and a fresh perspective to the role. We look forward to building a constructive relationship with Mr Carfi and sharing our views on value maximising strategies for the benefit of all shareholders.



QUARTERLY INVESTOR UPDATE- MARCH 2024

Fund Performance and Portfolio

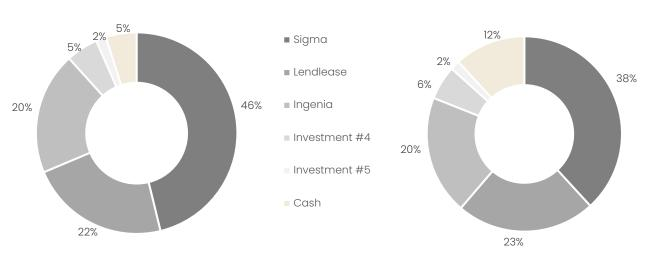
The Fund returned 21.9% (net of fees³) during the quarter to 31 March 2024.

Since inception, the Fund has outperformed the S&P / ASX300 Accumulation Index by 34.3%.

We continue to see further upside in each of our investments and are deploying into two high conviction positions that are yet to be publicly disclosed. We have also identified a number of potential additional investments that are being actively reviewed by the investment team. These investments display similar characteristics to those companies we have already invested in – namely mispriced opportunities where there is value protection on the downside and the opportunity to add value through our highly engaged investment approach. We will provide further detail in due course.

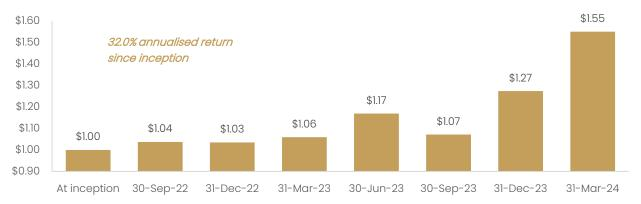
Portfolio Composition as at 31 March 2024

Portfolio Composition as at 4 April 2024¹



1. Post selldown of Sigma stake to 15%

Fund Net Asset Value per unit since inception³



3. All performance figures are quoted net of fees, including performance fees which are accrued but unpaid as at 31 March 2024. Inception date 31 August 2022. Past performance should not be taken as an indicator of future performance.



QUARTERLY INVESTOR UPDATE- MARCH 2024

I look forward to providing further updates on the Fund's performance and our investments as we continue to assess the evolving investment landscape, work proactively with our investee companies and selectively deploy the Fund's capital.



Victoria Hardie
Managing Director
HMC Capital Partners

Contact Details



Chris Boyd - Head of Distribution chris.boyd@hmccapital.com.au +61 416 077 166

Website: www.hmccapital.com.au
Email: invest@hmccapital.com.au

Phone: 1300 466 326



QUARTERLY INVESTOR UPDATE- MARCH 2024

IMPORTANT NOTICE

This publication has been prepared and issued by the Trustees of the HMC Capital Partners Fund I. Each Capital Partners Trust has a trustee which is a subsidiary of HMC Capital Limited (ABN 94 138 990 593) and a corporate authorised representative of HMC Capital Funds Management Pty Limited (ACN 154 055 446, AFSL 513 625). Each Trustee has appointed HMC Investment Management Pty Ltd (CAN 644 510 583) as Investment Manager for each Trust. The trustees are HMC Capital Partners No. 1 Pty Ltd (ACN 658 946 117) (in respect of HMC Capital Partners Trust A), HMC Capital Partners No. 2 Pty Ltd (ACN 658 946 288) (in respect of HMC Capital Partners Trust B) and HMC Capital Partners No. 3 Pty Ltd (ACN 658 946 484) (in respect of HMC Capital Partners Trust C). This publication does not constitute, and may not be used for the purposes of, an offer of securities or interests of any kind to any person or an invitation to any person to apply for the issue of securities or interests of any kind – an offer of interests in the Fund is only made under the information memorandum for the Fund (Information Memorandum). The Fund is only available to Wholesale Clients (as defined in the *Corporations Act 2001* (Cth)) (or equivalent under applicable foreign laws) and potential investors should consider the latest Information Memorandum before deciding whether to acquire, continue to hold or dispose of units in the Fund. The information in this publication is not intended to provide, and should not be relied upon, for accounting, legal, tax advice or investment recommendations and is provided to the recipient on an 'as is' and 'as available' basis and is subject to change. This publication has been prepared for the purpose of providing general information, without taking account of any particular investor's objectives, financial situation or needs. Past performance is not a reliable indicator of future performance. Investors should, before making any investment decisions, consider the appropriateness of the information in this publication, and seek professional advice, having regard to their objectives, financial situation and needs.

Certain market and industry data used in connection with this publication may have been obtained from research, surveys or studies conducted by third parties, including industry or general publications. Neither the Manager nor its respective representatives have independently verified any such market or industry data provided by third parties or industry or general publications. To the maximum extent permitted by law, HMC Capital Limited (ACN 138 990 593), the Manager and their respective affiliates, related bodies corporate, directors, officers, employees, partners, agents and advisers make no representation or warranty (express or implied) as to the currency, accuracy, reliability, reasonableness or completeness of the information in this publication and disclaim all responsibility and liability for any direct or indirect loss or damage which may be suffered by any person in relation to any information in this publication or any error, misstatement or omission from it.